You're So Vain

Carly Simon, 1972. Ukulele arrangement Bob Guz, 2019.

INTRO: 4 beats per box

Am	Am G	Am	Am G
Am	Am G	Am	Am G

The **Intro** riff (see page 5) can be played over these chords.

VERSE 1

Am

You walked into the party

F

Am

Like you were walkin' onto a yacht

Am

Your hat stra-tegically dipped below one eye,

F

Am

Your scarf, it was apri-cot

F

Em Am

See the suggested

Verse Vocal harmony

for this line on page 5.

You had one eye in the mirror as

F

C [hold]

You watched yourself ga-votte

G [hold]

F [hold]

And all the girls dreamed that they'd be your partner,

F

They'd be your partner, and

Resume strumming

CHORUS: See the suggested **Chorus Vocal** harmony on page 7.

C

You're so vain

Dm

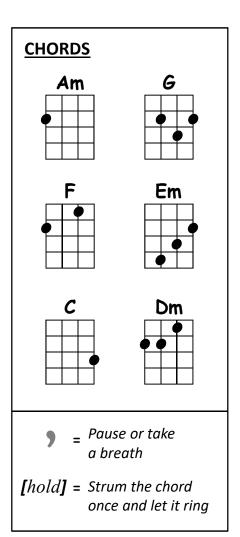
C

You prob'ly think this song is a-bout you

Am

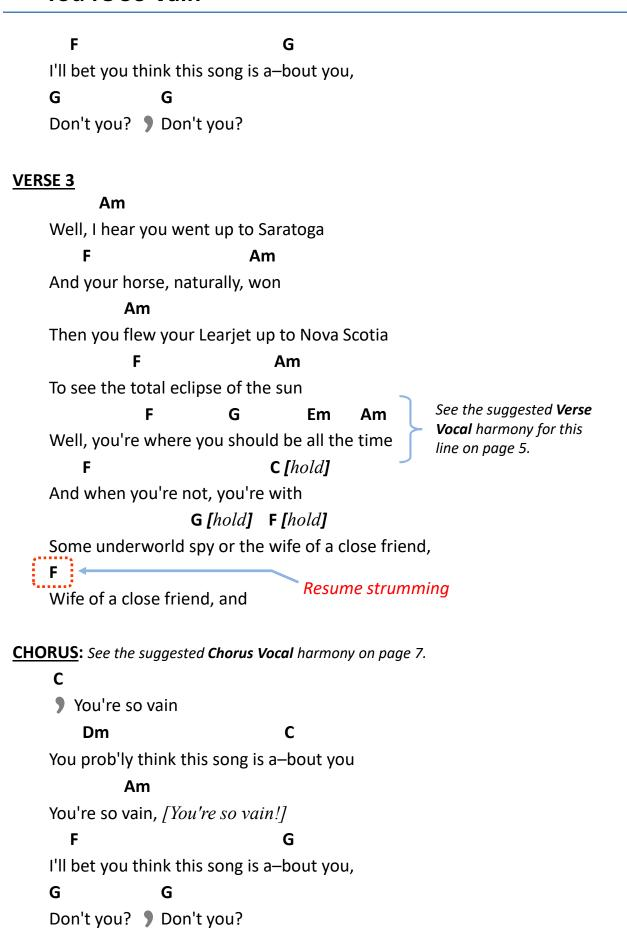
You're so vain,

[You're so vain!]



F G I'll bet you think this song is a-bout you, G G Don't you? **)** Don't you? VERSE 2 Am Oh, you had me several years ago Am When I was still quite na-ïve Well, you said that we made such a pretty pair And that you would never leave See the suggested **Verse** F G Em Am **Vocal** harmony for this But you gave a-way the things you loved line on page 5. F C [hold] And one of them was me G [hold] F [hold] I had some dreams, they were clouds in my coffee Resume strumming Clouds in my coffee, and **CHORUS:** See the suggested **Chorus Vocal** harmony on page 7. C You're so vain C Dm You prob'ly think this song is a-bout you Am You're so vain, [You're so vain!]

You're So Vain



You're So Vain


ENDING: The **Ending** riff (see page 5) can be played over this section. Also see the suggested **Chorus Vocal** harmony on page 7.

4 beats per chord:	С	C	Dm	C
	C	С	Dm	С
C				
You're so vain				
Dm			С	
You prob'ly think th	is s	ong	is a–b	out you
С				
You're so vain				
Dm			С	
You prob'ly think th	nis s	ong	is a–b	out you
С				
You're so vain				
Dm			С	
You prob'ly think th	nis s	ong	is a–b	out you
Am				
You're so vain,				
[You're so	vain	17		
F	,	··J	G	
-	ic co	na i		+
I'll bet you think th	15 SC	nig i		iut you,
G G			G	
Don't you? 🦻 Don	't yc	u?) Do	n't you?
Am [hold]				

Notes

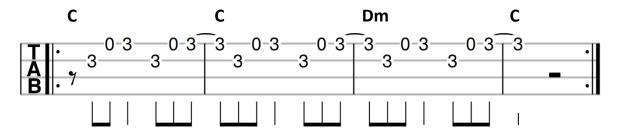
1. Intro Riff

This riff appears in the song's **Intro**. It can be plucked while other players strum the chords. 4 beats per measure.




2. Ending Riff

This riff appears in the song's **Ending** section. It can be plucked while other players strum the chords. 4 beats per measure.



3. Verse Vocal

In each of the three verses, the lyrics below can split into a Melody (**black** in the tab below) and a Harmony part (**red** in the tab below). Singing either part an octave higher or lower works equally well.





Notes


4. Chorus vocals

Each **Chorus** and the **Ending** can split into the **Melody** (part **A** below) and a **Harmony** part (part **B** on page 7). Singing either part an octave higher or lower works equally well.

A. Melody







Notes

4. Chorus vocals

B. Harmony

